



MORE THAN A CHASSIS

"Isuzu" translates as "fifty bells pealing in harmony and celebration to form one unified sound."

Harmony is what we strive for with our customers. The medium-duty segment offers customers a number of options to choose from, but when they choose Isuzu it means something more to us.

We are *more than a chassis* and we aim to show that to each of our customers.

Sure, Isuzu's legendary reliability is a testament to how well built our trucks are. They are put to the test every day from the harsh environments of construction to the stop-n-go of home delivery. And at every turn, we are there to support our customers with robust warranties, quality parts and excellent maintenance at more than 30 authorized Isuzu dealerships and service facilities.

Isuzu has been the best-selling low cab forward truck in the combined U.S. and Canadian market every year since 1986.

That wouldn't be possible if our customers bought one Isuzu truck and then switched to another brand. But they don't. They come back, year after year, truck after truck. Decades of world-class performance and millions of miles of reliability have made Isuzu a leader in the medium duty segment.

> We are more than a chassis to hundreds of thousands of owner-operators and fleet managers who can attest to the great performance of Isuzu trucks and to our brand support. There isn't just one compelling reason to choose Isuzu but many reasons. Owning an Isuzu truck is just the beginning of a relationship -- we aim to prove that Isuzu trucks are *more than a chassis*.

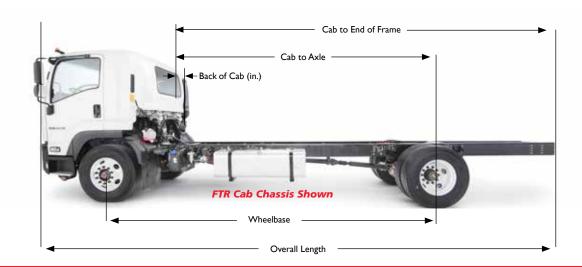
LESS IS MORE. MORE IS BEST.

The Isuzu low cab forward (LCF) design is known for providing outstanding visibility and maneuverability. These two advantages alone make Isuzu trucks easier and safer to drive. Our multiple wheelbases give F-Series customers a choice of body sizes up to 30 feet in length -- giving you more choices, more driver benefits and less hassle when navigating the road ahead. Less is more and more is best.

EFFICIENT OVERALL LENGTH

Conventional cabs are longer in order to accommodate a forwardmounted engine. In contrast, Isuzu LCF cabs are positioned above the engine with *less* forward mass. This efficient design gives LCF owners *more* Cab to Axle (CA) space compared to conventional cabs with equivalent wheelbases, allowing:

- Up to 2-ft. longer bodies to accommodate *more* cargo
- Up to 30-ft. bodies which our conventional cab competitors cannot. This versatility gives you *more* choices when upfitting your next FTR
- More maneuverability. When equal body sizes are mounted on a traditional and an LCF truck, the LCF truck has a shorter overall vehicle length providing *more* maneuverability with equal cargo loads



MORE VISIBILITY

Less mass in front of the cab gives the driver and passengers more visibility compared to traditional cabs. This not only helps make driving an Isuzu truck easier, but also helps enhance safety. Urban areas are known for their tight quarters, and being able to see obstacles and

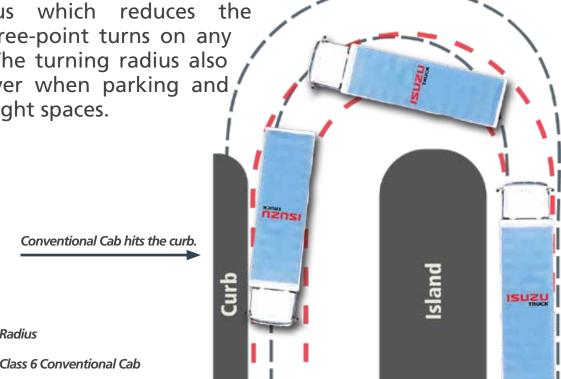
pedestrians more clearly gives the driver an advantage when navigating in the city or the open road.



3-POINTERS ARE GOOD FOR BASKETBALL. **NOT SO MUCH IN TRUCKING**

Fewer three-point turns saves time, and time is money. *More* time, *more*

money. Isuzu trucks have a class-leading turning radius which reduces the amount of three-point turns on any given route. The turning radius also helps the driver when parking and backing into tight spaces.



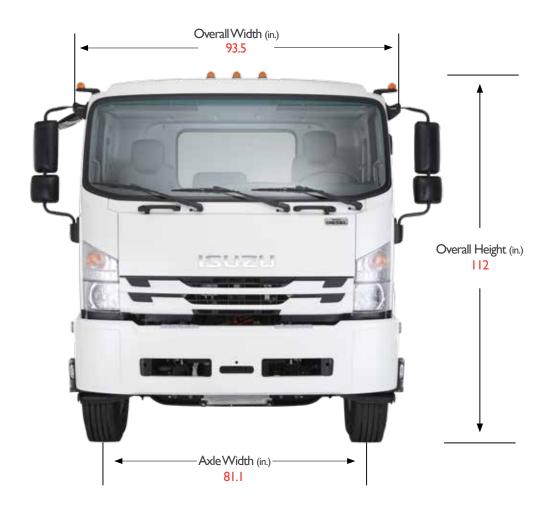
Isuzu FTR Turning Radius

Turning Radius of Class 6 Conventional Cab



F-SERIES DIMENSIONS

AND CAPACITIES




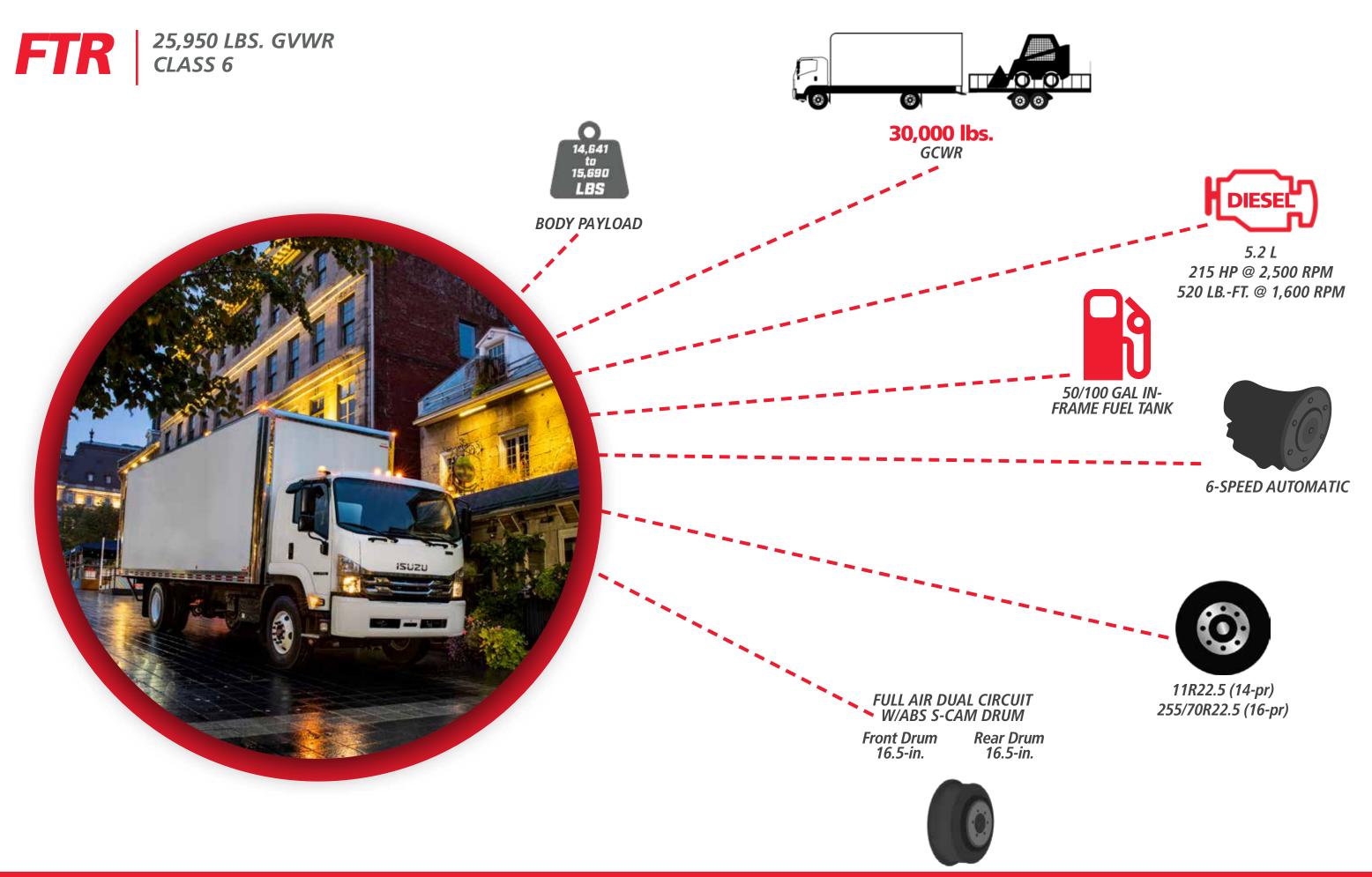
PAYLOADS

Wheelbase (in.)	Curb Weight (lbs.)	Body Payload (lbs.)	
152	10,260	15,690	
170	10,387	15,563	
188	10,899	15,061	
200	10,972	14,978	
212	11,056	14,894	
224	11,141	14,809	
236	11,225	14,725	
248	11,309	14,641	

2021 ISUZU F-SERIES

Wheelbase (in.)	Cab to Axle (in.)	Cab to End of Frame (in.)	Back of Cab (in.)	Overall Length (in.)	Body Length (ft.)
152	127.0	192.9	3.0	274.4	14-16
170	145.0	220.0	3.0	301.5	18
188	163.0	247.0	3.0	328.5	20
200	175.0	264.9	3.0	346.4	22
212	187.0	283.I	3.0	364.6	24
224	199.0	301.0	3.0	382.5	26
236	211.0	319.1	3.0	400.6	28
248	223.0	337.0	3.0	418.5	30





ACCESSORIES AND OPTIONS



KEYLESS ENTRY

Conveniently locks and unlocks all cab doors at the push of a button. Two transmitters included.



CHROME GRILLE

Enhances styling with a chrome-accented grille.



LOCKABLE DEF CAP

Helps prevent DEF theft and helps prevent contamination from filling the tank with other liquids that can cause powertrain damage. Owners of multiple trucks can have them single

keyed. Two keys included.



BACK-UP ALARM

Alarm sounds when the vehicle is placed in reverse. Audible warning alerts any nearby people that the vehicle is backing up.



ALUMINUM WHEELS

Alcoa clean buff aluminum wheels. Available in 4 wheel or 6 wheel configurations.



SEAT COVERS

Designed and tailored for a custom fit, these seat covers help reduce seat wear and tear to protect your investment while enhancing the look and feel of the cabin.



HEATED MIRRORS

Heated flat and convex mirrors or heated flat and convex mirrors with optional remote controls. Heated flat and convex mirrors prevent fogging and ice collection with a quick push of a cab switch. For added convenience, available remote controls allow the driver to quickly adjust the angle of the flat mirror.



AIR SUSPENSION

Hendrickson HAS™ 230 Air Suspension delivers superb ride quality for many applications. Includes a single leveling valve, shock absorbers and in-cab air dump switch.



HIGH VISIBILITY RED SEATBELTS

Red seatbelts provide quick visual verification that seat belts are being worn to conform with safety regulations.



7-IN. TOUCHSCREEN AUDIO SYSTEM

The Alpine iLX-207 is equipped with a convenient touchscreen display and provides 200 watts of sound. This versatile system works with Apple CarPlay® and Android Auto which gives you access to a number of your smartphone's apps including navigation. It is also equipped with built-in Bluetooth®, SiriusXM connectivity (antennae and subscription required), an HDMI input, an HD Radio[™] tuner and more. A USB port and AUX input are also included.

A backup camera is also available with the system. When ordering the audio system, select this upgrade to enhance your driving experience and safety. The camera is reverse-linked and projects an image with guidelines on the display.



MOBILEYE

This passive safety system provides alerts and warnings for enhanced safety. The system incorporates Forward Collision Warning, Pedestrian Collision Warning, Lane Departure Warning and Headway Monitoring and Warning.

Other Optional Items:

- Spare Keys (2 additional keys)
- PTO Switch
- 102-in. Side Mirror Bracket
- **Emergency Engine Shutdown** System
- Engine Idle Shutdown (3 or 5 minutes)
- Speed Limiting to 94, 105, 110 or 113 Km/h

 CAN Interface Converter (SAE J1939) provides read-only CAN data for compatible telematics systems



QUALITY PROGRAMS

RELIABLE. PREDICTABLE. TRUSTWORTHY.

What do Isuzu trucks have that others don't? It's not just multiple wheel choices, chrome grilles and the latest bells and whistles. It's more than that. The best low cab forward truck is backed by unrivaled product and customer support, a best-in-class warranty and a low cost of ownership. It's the intangibles and so much more. Our customers' loyalty is due to our quality product and the support we back it with.

Protecting your investment beyond the standard warranty assures you a high level of protection against costly repairs. This limited warranty covers you for up to five years or 320,000 kilometers, whichever comes first, and extends Roadside Assistance for duration of the warranty and doubles the mileage of the after-treatment system.



Warranty coverages are determined by the mileage of the vehicle and the number of years from the delivery date. See your authorized Isuzu dealer for warranty details.



Your truck's maintenance is vital to keeping it on the road and performing its best. That is why every new Isuzu diesel truck comes with a complimentary oil coverage plan. It is more than just an oil and filter change every 16,000 kilometers or 300 engine hours. This maintenance plan covers lubricating the chassis, replacing engine oil and the oil filter, checking your tire pressures and

running a Vehicle Health Report. This plan covers your truck for four years or 200,000 kilometers, whichever comes first.



Preventive maintenance increases your operating efficiency and maximizes your fuel economy. This comprehensive program protects you against increasing labor and

parts costs for three to six years. PSMP also guarantees you "Priority" treatment during your service visits and when roadside assistance is needed. And any unused portion of your PSMP can

be rolled into your next purchase, transferred to the next owner or refunded to you.



Call 866.441.9659 -24/7/365 - It is as simple as that when you are in need. Roadside Assistance



standard for the first three years (unlimited miles) on Isuzu diesel trucks. It covers tows, jump starts, lock outs and fueling (owner is responsible for cost of fuel).

FleetValue Isuzu Parts are designed to provide a low cost of ownership, safe operation of your truck and superior quality. We ensure



that FleetValue Parts meet OEM standards and back them with a one-year unlimited mile warranty.



Specifically-designed replacement parts developed for Isuzu trucks are approved for all warranty repairs and carry a one-year unlimited mile warrantv.

Isuzu diesel trucks are equipped with a Data Recording Module (DRM) that tracks your truck's performance in key areas like fuel economy, engine and emission conditions and braking conditions, just to name a few. Your dealer can run a Vehicle Health Report on your truck to help you monitor how it is being driven, identify potential repairs and help protect your investment while maximizing your uptime.

